kieso weygandt warfield

NTER

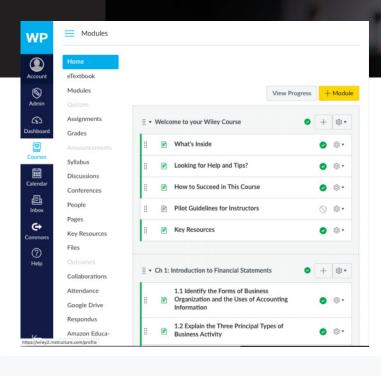
e

team for success

删记

WileyPLUS

WileyPLUS gives you the freedom and flexibility to tailor curated content and easily manage your course to keep students engaged and on track.



When course materials are presented in an organized way, students are more likely to stay focused, develop mastery, and participate in class. WileyPLUS gives students a clear path through the course material.

Starting with Wiley's quality curated content, you can customize your course by hiding or rearranging learning objectives, setting the pacing of content, and even integrating videos, files, or links to relevant material. The easy-to-use, intuitive interface saves you time getting started, managing day-to-day class activities, and helping individual students stay on track.

Customized Content

Using the content editor, you can add videos, documents, pages, or relevant links to keep students motivated.



Linear Design and Organization

Customizable modules organized by learning objective include eTextbook content, videos, animations, interactives, and practice questions.



Interactive eTextbook

Students can easily search content, highlight and take notes, access instructor's notes and highlights, and read offline.

Calendar

The drag-and-drop calendar syncs with other features in WileyPLUS like assignments, syllabus, and grades—so that one change on the calendar shows up in all places.

Drag-and-Drop Customization

Quick reordering of learning objectives and modules lets you match content to your needs.

Instructor App

You can modify due dates, monitor assignment submissions, change grades, and communicate with your students all from your phone.



Wileyplus.com/instructors

Intermediate Accounting

17th Edition

DONALD E. KIESO PhD, CPA

Northern Illinois University DeKalb, Illinois

JERRY J. WEYGANDT PhD, CPA

University of Wisconsin—Madison Madison, Wisconsin

TERRY D. WARFIELD, PhD

University of Wisconsin—Madison Madison, Wisconsin

WILEY

DEDICATED TO

Our wives, Donna, Enid, and Mary, for their love, support, and encouragement

DIRECTOR AND VICE PRESIDENT SENIOR ACQUISITIONS EDITOR PRODUCT DESIGNER EDITORIAL SUPERVISOR SENIOR CONTENT MANAGER SENIOR PRODUCTION EDITOR DIRECTOR OF MARKETING MARKETING MANAGER SENIOR DESIGNER EDITORIAL ASSISTANT COVER IMAGE Michael McDonald Emily Marcoux Lindsey Myers Terry Ann Tatro Dorothy Sinclair Elena Saccaro Karolina Honsa Zarychta Jenny Geiler Wendy Lai Kirsten Loose © andersphoto/Shutterstock

This book was set in STIX Two Text by Aptara[®], Inc. and printed and bound by Quad Graphics/Versailles. The cover was printed by Quad Graphics/Versailles.

Founded in 1807, John Wiley & Sons, Inc. has been a valued source of knowledge and understanding for more than 200 years, helping people around the world meet their needs and fulfill their aspirations. Our company is built on a foundation of principles that include responsibility to the communities we serve and where we live and work. In 2008, we launched a Corporate Citizenship Initiative, a global effort to address the environmental, social, economic, and ethical challenges we face in our business. Among the issues we are addressing are carbon impact, paper specifications and procurement, ethical conduct within our business and among our vendors, and community and charitable support. For more information, please visit our website: www.wiley.com/go/citizenship.

Copyright © 2019 John Wiley & Sons, Inc. All rights reserved. No part of this publication may be reproduced, stored in a retrieval system or transmitted in any form or by any means, electronic, mechanical, photocopying, recording, scanning or otherwise, except as permitted under Sections 107 or 108 of the 1976 United States Copyright Act, without either the prior written permission of the Publisher, or authorization through payment of the appropriate per-copy fee to the Copyright Clearance Center, Inc. 222 Rosewood Drive, Danvers, MA 01923, website www.copyright.com. Requests to the Publisher for permission should be addressed to the Permissions Department, John Wiley & Sons, Inc., 111 River Street, Hoboken, NJ 07030-5774, (201)748-6011, fax (201)748-6008, website http://www.wiley.com/go/permissions.

To order books or for customer service, please call 1-800-CALL WILEY (225-5945).

Material from the Uniform CPA Examinations and Unofficial Answers, copyright © 1965, 1966, 1967, 1968, 1969, 1970, 1971, 1972, 1973, 1974, 1975, 1976, 1977, 1978, 1979, 1980, 1981, 1982, 1983, 1984, 1985, 1986, 1987, 1988, 1990, 1991, 1992, and 1993 by the American Institute of Certified Public Accountants, Inc., is adapted with permission.

This book contains quotations from Accounting Research Bulletins, Accounting Principles Board Opinions, Accounting Principles Board Statements, Accounting Interpretations, and Accounting Terminology Bulletins, copyright © 1953, 1956, 1966, 1968, 1969, 1970, 1971, 1972, 1973, 1974, 1975, 1976, 1977, 1978, 1979, 1980, 1981, 1982 by the American Institute of Certified Public Accountants, Inc., 1211 Avenue of the Americas, New York, NY 10036.

This book contains citations from various FASB pronouncements. Copyright © by Financial Accounting Standards Board, 401 Merritt 7, P.O. Box 5116, Norwalk, CT 06856 U.S.A. Reprinted with permission. Copies of complete documents are available from Financial Accounting Standards Board.

Material from the Certificate in Management Accounting Examinations, copyright © 1975, 1976, 1977, 1978, 1979, 1980, 1981, 1982, 1983, 1984, 1985, 1986, 1987, 1988, 1989, 1990, 1991, 1992, and 1993 by the Institute of Certified Management Accountants, 10 Paragon Drive, Montvale, NJ 07645, is adapted with permission.

Material from the Certified Internal Auditor Examinations, copyright © May 1984, November 1984, May 1986 by The Institute of Internal Auditors, 249 Maitland Ave., Altemonte Springs, FL 32701, is adapted with permission.

ISBN-13 978-1-119503682

The inside back cover will contain printing identification and country of origin if omitted from this page. In addition, if the ISBN on the back cover differs from the ISBN on this page, the one on the back cover is correct.

Printed in the United States of America

 $10 \quad 9 \quad 8 \quad 7 \quad 6 \quad 5 \quad 4 \quad 3 \quad 2 \quad 1$

Brief Contents

- Financial Accounting and Accounting Standards 1-1
- 2 Conceptual Framework for Financial Reporting 2-1
- 3 The Accounting Information System 3-1
- 4 Income Statement and Related Information 4-1
- 5 Balance Sheet and Statement of Cash Flows 5-1
- 6 Accounting and the Time Value of Money 6-1
- 7 Cash and Receivables 7-1
- 8 Valuation of Inventories: A Cost-Basis Approach 8-1
- 9 Inventories: Additional Valuation Issues 9-1
- **10** Acquisition and Disposition of Property, Plant, and Equipment **10-1**
- **11** Depreciation, Impairments, and Depletion **11-1**
- 12 Intangible Assets 12-1
- **13** Current Liabilities and Contingencies **13-1**
- 14 Long-Term Liabilities 14-1
- 15 Stockholders' Equity 15-1

- 16 Dilutive Securities and Earnings per Share 16-1
- 17 Investments 17-1
- **18** Revenue Recognition **18-1**
- **19** Accounting for Income Taxes **19-1**
- 20 Accounting for Pensions and Postretirement Benefits 20-1
- 21 Accounting for Leases 21-1
- 22 Accounting Changes and Error Analysis 22-1
- 23 Statement of Cash Flows 23-1
- 24 Full Disclosure in Financial Reporting 24-1
- APPENDIX A Private Company Accounting A-1
- APPENDIX B Specimen Financial Statements: The Procter & Gamble Company B-1
- APPENDIX C Specimen Financial Statements: The Coca-Cola Company C-1
- APPENDIX D Specimen Financial Statements: PepsiCo, Inc. D-1
- APPENDIX E Specimen Financial Statements: Marks and Spencer plc E-1

From the Authors

Through many editions, this text has continued to reflect the constant changes taking place in the GAAP environment. This edition continues this tradition, which has become even more significant as the financial reporting environment is exploding with major change. Here are three areas of major importance that are now incorporated extensively into this edition of the text.

CONVERGENCE OF GAAP AND IFRS One of the most important innovations shaping our capital markets was the idea of GAAP. It might be said that it would be even better if

"If this text helps you appreciate the challenges, worth, and limitations of financial reporting, if it encourages you to evaluate critically and understand financial accounting concepts and practice, and if it prepares you for advanced study, professional examinations, and the successful and ethical pursuit of your career in accounting or business in a global economy, then we will have attained our objectives." we had one common set of accounting rules for the whole world, which would make it easier for international investors to compare the financial results of companies from different countries. Fortunately, GAAP and international accounting standards have converged to result in a number of common standards between GAAP and **International Financial Reporting Standards (IFRS)**. And you have the chance to be on the ground floor as we develop for you the similarities and differences in the two systems that ultimately will be one.

A FAIR VALUE MOVEMENT The FASB believes that fair value information is more relevant to users than historical cost. As a result,

there is more information that is being reported on this basis, and even more will occur in the future. The financial press is full of articles discussing how financial institutions must fair value their assets, which has led to massive losses during the financial crisis. In addition, additional insight into the reliability related to fair values is being addressed and disclosed to help investors make important capital allocation decisions. We devote a considerable amount of material that discusses and illustrates fair value concepts in this edition, including its relevance to three major accounting standards updates: revenue, leases, and financial instruments.

A NEW WAY OF LOOKING AT GENERALLY ACCEPTED ACCOUNTING PRINCIPLES (GAAP) Learning GAAP used to be a daunting task, as it is comprised of many standards that vary in form, completeness, and structure. Fortunately, the profession has developed the Financial Accounting Standards Board Codification (often referred to as the Codification). This Codification provides in one place all the GAAP related to a given topic. This textbook is the first to incorporate this Codification—it will make learning GAAP easier and more interesting!

Intermediate Accounting is the market-leading text in providing the tools needed to understand what GAAP is and how it is applied in practice. With this Seventeenth Edition, we strive to continue to provide the material needed to understand this subject area. The text is comprehensive and up-to-date. We also include proven pedagogical tools, designed to help you learn more effectively and to answer the changing needs of this course.

We are excited about *Intermediate Accounting*, Seventeenth Edition. We believe it meets an important objective of providing useful information to educators and students interested in learning about both GAAP and IFRS. Suggestions and comments from users of this text will be appreciated. Please feel free to e-mail any one of us.

Donald E. Kieso Somonauk, Illinois Jerry J. Weygandt Madison, Wisconsin Terry D. Warfield Madison, Wisconsin

About the Authors



Don Kieso

DONALD E. KIESO, PhD, CPA, received his bachelor's degree from Aurora University and his doctorate in accounting from the University of Illinois. He has served as chairman of the Department of Accountancy and is currently the KPMG Emeritus Professor of Accountancy at Northern Illinois University. He has public accounting experience with Price Waterhouse & Co. (San Francisco and Chicago) and Arthur Andersen & Co. (Chicago) and research experience with the Research Division of the American Institute of Certified Public Accountants (New York). He has done postdoctorate work as a Visiting Scholar at the University of California at Berkeley and is a recipient of NIU's Teaching Excellence Award and four Golden Apple Teaching Awards. Professor Kieso is the author of other accounting and business books and is a member of the American Accounting Association, the American Institute of Certified Public Accountants, and the Illinois CPA Society. He has served as a member of the Board of Directors of the Illinois CPA Society, then AACSB's Accounting Accreditation Committees, the State of Illinois Comptroller's Commission, as Secretary-Treasurer of the Federation of Schools of Accountancy, and as Secretary-Treasurer of the American Accounting Association. Professor Kieso is currently serving on the Board of Trustees and Executive Committee of Aurora University, as a member of the Board of Directors of Kishwaukee Community Hospital, and as Treasurer and Director of Valley West Community Hospital. From 1989 to 1993, he served as a charter member of the National Accounting Education Change Commission. He is the recipient of the Outstanding Accounting Educator Award from the Illinois CPA Society, the FSA's Joseph A. Silvoso Award of Merit, the NIU Foundation's Humanitarian Award for Service to Higher Education, a Distinguished Service Award from the Illinois CPA Society, and in 2003 an honorary doctorate from Aurora University.



Jerry Weygandt

JERRY J. WEYGANDT, PhD, CPA, is the Arthur Andersen Alumni Emeritus Professor of Accounting at the University of Wisconsin-Madison. He holds a Ph.D. in accounting from the University of Illinois. Articles by Professor Weygandt have appeared in the Accounting Review, Journal of Accounting Research, Accounting Horizons, Journal of Accountancy, and other academic and professional journals. These articles have examined such financial reporting issues as accounting for price-level adjustments, pensions, convertible securities, stock option contracts, and interim reports. Professor Weygandt is author of other accounting and financial reporting books and is a member of the American Accounting Association, the American Institute of Certified Public Accountants, and the Wisconsin Society of Certified Public Accountants. He has served on numerous committees of the American Accounting Association and as a member of the editorial board of the Accounting Review; he also has served as President and Secretary-Treasurer of the American Accounting Association. In addition, he has been actively involved with the American Institute of Certified Public Accountants and has been a member of the Accounting Standards Executive Committee (AcSEC) of that organization. He has served on the FASB task force that examined the reporting issues related to accounting for income taxes and served as a trustee of the Financial Accounting Foundation. Professor Weygandt has received the Chancellor's Award for Excellence in Teaching and the Beta Gamma Sigma Dean's Teaching Award. He is on the board of directors of M & I Bank of Southern Wisconsin. He is the recipient of the Wisconsin Institute of CPA's Outstanding Educator's Award and the Lifetime Achievement Award. In 2001, he received the American Accounting Association's Outstanding Educator Award.



Terry Warfield

TERRY D. WARFIELD, PhD, is the PwC Professor in Accounting at the University of Wisconsin-Madison. He received a B.S. and M.B.A. from Indiana University and a Ph.D. in accounting from the University of Iowa. Professor Warfield's area of expertise is financial reporting, and prior to his academic career, he worked for five years in the banking industry. He served as the Academic Accounting Fellow in the Office of the Chief Accountant at the U.S. Securities and Exchange Commission in Washington, D.C. from 1995-1996. Professor Warfield's primary research interests concern financial accounting standards and disclosure policies. He has published scholarly articles in The Accounting Review, Journal of Accounting and Economics, Research in Accounting Regulation, and Accounting Horizons, and he has served on the editorial boards of The Accounting Review, Accounting Horizons, and Issues in Accounting Education. He has served as president of the Financial Accounting and Reporting Section, the Financial Accounting Standards Committee of the American Accounting Association (Chair 1995-1996), and on the AAA-FASB Research Conference Committee. He also served on the Financial Accounting Standards Advisory Council of the Financial Accounting Standards Board and as a trustee of the Financial Accounting Foundation. Professor Warfield has received teaching awards at both the University of Iowa and the University of Wisconsin, and he was named to the Teaching Academy at the University of Wisconsin in 1995. Professor Warfield has developed and published several case studies based on his research for use in accounting classes. These cases have been selected for the AICPA Professor-Practitioner Case Development Program and have been published in Issues in Accounting Education.

New to This Edition

Content Changes by Chapter

Chapter 1: Financial Accounting and Accounting Standards

• Generally updated for content and recent developments.

Chapter 2: Conceptual Framework for Financial Reporting

- New footnote detailing most recent FASB updates related to disclosures.
- Completely updated *IFRS Insights* section for the most recent information concerning the IASB and FASB conceptual statements.

Chapter 3: The Accounting Information System

- New section on the chart of accounts, as well as increased explanation and graphics of the recording process.
- Updated opening story on economic crime to reflect latest data and trends.
- New "What Do the Numbers Mean?" (WDNM) box on blockchain.
- New Analytics in Action activity on collecting financial data from a variety of sources.

Chapter 4: Income Statement and Related Information

- New WDNM box on how and why companies use earnings management to misrepresent company performance.
- Updated information about joint FASB-IASB project on financial statement presentation (currently on hold).
- Updated Evolving Issue box on most recent information concerning non-GAAP reporting.

Chapter 5: Balance Sheet and Statement of Cash Flows

- Rewrote "Additional Information" section for most recent FASB updates and recommendations on note disclosures regarding accounting policies, contractual situations, contingencies, and fair value.
- New Analytics in Action activity on ratio analysis for companies in the Dow Jones average.

Chapter 6: Accounting and the Time Value of Money

 New Analytics in Action activity on analyzing business alternatives, with consideration of time value of money concepts.

Chapter 7: Cash and Receivables

- New opening story, discussing current effect of the Tax Cuts and Jobs Act of 2017 in terms of amounts of company cash parked overseas.
- New Evolving Issue, on what companies should include as part of cash and cash equivalents on the balance sheet, such as cryptocurrencies.
- Updated discussion of allowance method for uncollectible accounts per latest FASB standards (i.e., net amount expected to be collected instead of net realizable value).

• New Analytics in Action activity on estimating the allowance for doubtful accounts and conducting financial analysis of the collectibility of accounts receivable.

Chapter 8: Valuation of Inventories: A Cost-Basis Approach

• Generally updated for content and recent developments.

Chapter 9: Inventories: Additional Valuation Issues

- New WDNM boxes on (1) corporate barter to handle problem inventory and (2) importance of identifying markdown method (cost versus retail) used by retailers.
- New Analytics in Action activity on analyzing inventory balances for possible impairment.

Chapter 10: Acquisition and Disposition of Property, Plant, and Equipment

- Moved contributions discussion as a new appendix, expanding its discussion per recent FASB guidance.
- New WDNM box on importance for companies to effectively manage capital spending.

Chapter 11: Depreciation, Impairments, and Depletion

- Updated opening story on technical and environmental issues affecting recognition of impaired assets.
- Updated footnote 15 to include the financial impacts of the most recent legislation, Tax Cuts and Jobs Act of 2017.
- New WDNM box on how changes in tax depreciation rules related to bonus depreciation.
- New Analytics in Action activity on analyzing company information related to depreciation and impairment of property, plant, and equipment.

Chapter 12: Intangible Assets

- Updated discussion of goodwill impairment test per recent FASB.
- New WDNM box on how goodwill impairments reported by companies can signal their future cash flows.
- New Analytics in Action activity on analyzing goodwill for companies in the Dow Jones average.

Chapter 13: Current Liabilities and Contingencies

- New WDNM boxes on (1) advantages of increased employee benefits over wage growth and (2) how Penn Central Railroad provides example of need for rules for liabilities expected to be refinanced.
- Updated Refinancing Criteria section for short-term obligations expected to be refinanced due to latest proposed FASB Accounting Standards Update.
- New Analytics in Action activity on analyzing current liabilities as part of a valid analysis of liquidity.
- New case illustration on determining whether a lawsuit liability should be recognized.

Chapter 14: Long-Term Liabilities

• New WDNM box on why some companies are issuing 100-year and even longer-duration bonds.

Chapter 15: Stockholders' Equity

- Generally updated for content and recent developments.
- New Analytics in Action activity on analyzing ROE using the DuPont method.

Chapter 16: Dilutive Securities and Earnings per Share

• New discussion and illustrations on stock compensation costs.

Chapter 17: Investments

- New opening story on how new FASB standard on reporting loans at amortized cost and equity investments at fair value is resulting in wins for banks and losses for companies.
- Updated discussion of impairments for receivables, available-for-sale and held-to-maturity debt investments, and equity investments.
- Deleted dated WDNM box on disclosure of equity investments.

Chapter 18: Revenue Recognition

• Generally updated for content and recent developments.

Chapter 19: Accounting for Income Taxes

- Chapter updated throughout to reflect the Tax Cuts and Jobs Act of 2017, including a new opening story that discusses its most important provisions.
- Loss carrybacks now discussed in a new Appendix 19B.
- New WDNM box on impact of a lower corporate tax rate.

Improved Digital Assets

Intermediate Accounting is completely integrated with Wiley-PLUS, featuring a suite of teaching and learning resources developed under the close review of the authors. Driven by the same basic beliefs as the text, WileyPLUS allows students to create a personalized study plan, assess their progress along the way, and access the content and resources needed to master the material. Features of the WileyPLUS course include the following:

- **NEW Integrated CPA Exam Test Prep:** Each chapter in the text now includes additional content from Wiley CPAexcel, which is designed to help students pass the CPA exam efficiently. Integrated within WileyPLUS, this new content includes CPA exam video lessons, CPA exam practice questions, and assignable task-based simulations (TBSs), which are the primary form of assessment used by the American Institute of Certified Public Accountants (AICPA) to assess mastery of the content at the analysis and evaluation cognitive level.
- **NEW Data Analytics:** Analytics in Action activities include corresponding data sets and assignments in Wiley-PLUS. These resources further prepare and enhance data

Chapter 20: Accounting for Pensions and Postretirement Benefits

- Moved up last part of the continuing pension expense worksheet example earlier in the chapter, for improved continuity.
- Completely updated section on the reporting and disclosure requirements for pensions, now discussed in four categories: (1) assets and liabilities, (2) net income, (3) comprehensive income, and (4) notes to the financial statements.

Chapter 21: Accounting for Leases

- Chapter consists of Updated Chapter 21 available with Kieso 16e.
- Opening story updated per most recent information on impact of new lease standard on companies' balance sheets.

Chapter 22: Accounting Changes and Error Analysis

- New WDNM box on how substantial depreciation-related changes might affect financial information.
- Completely updated discussion of converting to the equity method in Appendix 22A, given the recent FASB standard.

Chapter 23: Statement of Cash Flows

• Expanded WDNM boxes to include recent FASB rule for classifying operating cash flows.

Chapter 24: Full Disclosure in Financial Reporting


- New discussion of FASB Disclosure Framework project on improving the effectiveness of disclosures in financial statements, which has resulted in a new concepts statement in August 2018.
- New discussion of recent controversy regarding "short-termism" of interim reporting.
- Moved "Errors, Fraud, and Illegal Acts" section later in chapter under "Fraudulent Reporting" for improved presentation of topics.

analytics skills that students will need in their future accounting careers. *Intermediate Accounting* also includes a "Data Analytics and Accounting" module within WileyPLUS that contains seven interactive lessons with industry-validated content to prepare students for the evolving workforce, video tutorials of real-world data analytics applications, and a case study using Excel that allows students to manipulate and think critically about data.

- **NEW Solution Walkthrough Videos:** The library of solution walkthrough videos has been expanded with the addition of approximately 45 new videos. Question-usage data helped determine which assessment content to highlight, ensuring that this student-favorite resource is available for the most frequently assigned content.
- Accessible Lecture PowerPoints: PowerPoints are a hallmark of many lectures as well as an important study tool for students. In addition to the fully accessible WileyPLUS course, we have also improved the lecture PowerPoints to be accessible, including high-quality alt text and screen-reader capabilities.

Proven Pedagogical Framework

This edition continues to provide numerous key learning aids to help you master the text material and prepare you for a successful career in accounting.



ⁱ..... Chapter Opener Vignettes


The Chapter Opener Vignettes provide an engaging introduction as well as place the content of the chapter's topics in context in terms of recent accounting, economic, and political developments.

Review and Practice

The Review and Practice section, placed after the text discussion, offers students the opportunity to assess their understanding of the chapter's topics before tackling homework assignments.

Chapter Preview

The Chapter Preview summarizes the major issues discussed in the chapter, and provides students with a visual outline of the key topics.



Lerch records this loss as follows. Loss on Impairment Patents

40.000.000

40,000,000

After recognizing the impairment, the reduced carrying amount of the patents is its new cost basis (see Underlying Concepts). Lerch should amortize the patent's new cost over its remaining useful life or legal life, whichever is shorter. Even if shale-oil prices increase in subsequent periods and the value of the patent increases, Lerch may not recognize restoration of the previously recognized impairment loss.

Underlying Concepts The basic attributes of intangibles, their uncertainty as to future benefits, and their uniqueness have discouraged valuation in excess of cost.

•······Underlying Concepts

The Underlying Concepts highlight and explain major conceptual topics in the chapter.

Global View

Global Views provide students with specific examples of how global companies (and countries) implement key accounting regulations. They also provide examples of how and where IFRS differs from GAAP.

Two difficulties arise in accounting for R&D expenditures: (1) identifying the costs associated with particular activities, projects, or achievements, and (2) determining the magnitude of the future benefits and length of time over which such benefits may be realized. Because of these latter uncertainties, the FASB has simplified the accounting practice in this area, Companies must expense all research and development costs when incurred (see Global View). [14]

Global View IFRS requires the capitalization of certain development expenditures. This conflicts with GAAP.

What Do the Numbers Mean? Not So Fast

As an illustration of the importance of the control criteria, consider the case of computer leasing companies, which at one time bought IBM equipment, leased the equipment to their customers, and removed the leased assets from their balance sheets. In leasing the assets, the computer lessors stated that they would substitute new IBM equipment if obsolescence occurred (a sales return provision). However, when IBM introduced a new computer line, IBM refused

to sell it to the computer leasing companies. As a result, a number of the lessors could not meet their contracts with their customers and had to take back the old equipment. Thus, control had not been fully transferred and the computer leasing companies therefore had to reinstate the assets they had taken off the books. Such a case demonstrates one reason why the lessor classification tests must be aligned with those for revenue recognition.

What Do the Numbers Mean?

The "What Do the Numbers Mean?" boxes further students' understanding of key concepts with practical, real-world examples.

Evolving Issue

The Evolving Issue feature introduces and discusses a current topic in the accounting industry in which the profession may be encountering controversy or nearing resolution. The feature shows how the key standard-setting organizations make decisions to adjust to the changing global business environment.

Evolving Issue Recognition of R&D and Internally Generated Intangibles

The requirement that companies expense immediately all R&D costs (as well as start-up costs) incurred internally is a practical solution. It ensures consistency in practice and uniformity among companies. But the practice of immediately writing off expenditures made in the expectation of benefiting future periods is conceptually incorrect.

Proponents of immediate expensing contend that from an income statement standpoint, long-run application of this standard frequently makes little difference. They argue that because of the ongoing nature of most companies' R&D activities, the amount of R&D cost charged to expense each accounting period is about the same, whether there is immediate expensing or capitalization and subsequent amortization.

Others criticize this practice. They believe that the balance sheet should report an intangible asset related to expenditures that have future benefit. To preclude capitalization of all R&D expen-ditures removes from the balance sheet what may be a company's most valuable asset.

Indeed, research findings indicate that capitalizing R&D costs may be helpful to investors. For example, one study showed a significant relationship between R&D outlays and subsequent benefits in the form of increased productivity, earnings, and shareholder value for R&D-intensive companies. Another study found that there was a significant decline in earnings' usefulness for companies that were forced to switch from capitalizing to expensing R&D costs, and that the decline appears to persist over time.

The current accounting for R&D and other internally generated intangible assets represents one of the many trade-offs made among relevance, faithful representation, and cost-benefit considerations. The FASB and IASB have completed some limited-scope projects on the accounting for intangible assets, and the Boards have contemplated a project on the accounting for identifiable intangible assets (i.e., excluding goodwill). Such a project would address concerns that the current accounting requirements lead to inconsistent treatments for some types of intangible assets depending on how they arise

Sources for research studies: Baruch Lev and Theodore Sougiannis The Capitalization, Amortization, and Value-Relevance of R&D," Journal of Accounting and Economics (February 1996); and Martha L. Loudder and of Accounting and accounting technology and the analysis of the second s Usefulness: The Case of R&D Costs," Contemporary Accounting Resea (Fall 1995). See also the recent critique of the accounting for intangibl assets in Baruch Lev and Feng Gu, The End of Accounting (Hoboken, NJ: John Wiley & Sons, 2016).

End-of-Chapter Pedagogy

Review and Practice

Review and Practice section includes Key Terms Review, Learning Objectives Review, and a Practice Problem with Solution. In addition, multiplechoice questions with solutions, review exercises with solutions, and a full glossary of all key terms are available online.

Review and Practice

Key Terms Review

amortization 12-4 bargain purchase 12-14 business combination 12-4(n) copyright 12-8 development activities 12-19 fair value test 12-15 franchise 12-8 goodwill 12-11

of intangible assets.

Learning Objectives Review

1 Discuss the characteristics, valuation, and amortization

Intangible assets have two main characteristics: (1) they lack physical existence, and (2) they are not financial instruments. In most

impairment 12-14 indefinite-life intangibles 12-4 intangible assets 12-3 license (permit) 12-9 limited (finite)-life intangibles 12-4 master valuation approach 12-13 organizational costs 12-21 patent 12-9

recoverability test 12-14 research activities 12-19 research and development (R&D) costs 12-19 start-up costs 12-21 trademark, trade name 12-6

3 Explain the accounting issues for recording goodwill.

Unlike receivables, inventories, and patents that a company can sell or exchange individually in the marketplace, goodwill can be identified only with the company as a whole. **Goodwill is a "going con-**

Practice Problem

Sky Co., organized in 2020, provided you with the following information

- Purchased a license for \$20,000 on July 1, 2020. The license gives Sky exclusive rights to sell its services in the tri-state region and will expire on July 1, 2028.
- Purchased a patent on January 2, 2021, for \$40,000. It is estimated to have a 5-year life.
 Costs incurred to develop an exclusive Internet connection process as of June 1, 2021, were
- \$45,000. The process has an indefinite life.

Practice Problem

The Practice Problem offers students a comprehensive exercise, incorporating many of the chapter's topics, followed by a detailed, step-by-step solution.

Using Your Judgment

The Using Your Judgment section provides students with real-world homework problems including (1) a financial reporting problem, (2) a comparative analysis case, (3) financial statement analysis cases, and (4) an accounting, analysis, and principles problem.

Using Your Judgment

Financial Reporting Problem

The Procter & Gamble Company (P&G)

The financial statements of **P&G** are presented in Appendix B. The company's complete annual report, including the notes to the financial statements, is available online.

Comparative Analysis Case

The Coca-Cola Company and PepsiCo, Inc.

The financial statements of **Coca-Cola** and **PepsiCo** are presented in Appendices C and D, respectively. The companies' complete annual reports, including the notes to the financial statements, are available online.

Instructions

Use the companies' financial information to answer the following questions.

a. 1. What amounts for intangible assets were reported in their respective balance sheets by Coca-Cola and PepsiCo at year-end 2017?

Analytics in Action

Accounting software systems collect vast amounts of data about the economic events experienced by a company and about the parties with whom the company engages, such as suppliers and customers. Business decision-makers take advantage of this wealth of information by using data analytics, which often employs both software and statistics, to draw inferences and make more informed business decisions. As both data access and analytical software improve, the use of data analytics to support decisions is becoming increasingly common at virtually all types of companies.

For example, consider goodwill, which has been rising briskly since 2011, to a total of \$3.408 trillion among all corporate filers in 2015. The bad news is that impairments have plummeted further during this same period, from a low of \$34.66 billion in 2013 to \$83.02 billion in 2015 (see http://www.radicalcompliance.com/2016/05/04/impairments-hinting-at-biggerproblems-ahead/). So are goodwill impairments more likely as goodwill balances rise? Business decision-makers would definitely want to investigate this trend further using data analytics.

Instructions Go to WileyPLUS for a data analytics exercise focusing on goodwill for companies in the Dow Jones average.

NEW **Data Analytics**

Analytics in Action activities discuss how data analytics are used for specific accounting situations as well as offer hands-on experience so that students understand the power and value of analytical tools.

Bridge to the Profession

FASB Codification References

- [1] FASB ASC 350-10-05. [Predecessor literature: "Goodwill and FASB ASC 550-10-05. [Predecessor interature: "Goodwill and Other Intanjible Assets," Statement of Financial Accounting Standards No. 142 (Norwalk, Conn.: FASB, 2001).]
 FASB ASC 350-30-35. [Predecessor interature: "Goodwill and Other Intanjible Assets," Statement of Financial Accounting Standards No. 142 (Norwalk, Conn.: FASB, 2001), par. 11.]

[15] FASB ASC Master Glossary, [Predecessor literature: "Accounting for Research and Development Costs," Statement of Financial Accounting Standards No. 2 (Stamford, Comn. FASB, 1974), par. 8,] [16] FASB ASC 805-10. [Predecessor literature: "Business Com-binations," Statement of Financial Accounting Standards No. 141–Revised (Norvalk, Com.: FASB, 2007), par. E11, 1021 ESEB. ACC. 720 no. 52. [Dispessed, 2007), par. B11, 2017. [17] FASB ASC 730-10-25-2. [Predecessor literature: for Research and Development Costs," Statement of Financial

Bridge to the Profession

This section includes FASB Codification References, Codification Exercises, and a Codification Research Case, all designed to refer students to the relevant FASB literature for key concepts in the text and provide assessment of their understanding.

IFRS Insights

IFRS Insights offer students a detailed discussion and assessment material (including IFRS Self-Test Questions, IFRS Concepts and Application, and an International Financial Reporting Problem) of international accounting standards at the end of each chapter.

IFRS Insights

LEARNING OBJECTIVE 6

Compare the accounting for intangible assets under GAAP and IFRS.

There are some significant differences between IFRS and GAAP in the accounting for both intangible assets and impairments. IFRS related to intangible assets is presented in *IAS 38* ("Intangible Assets"). IFRS related to impairments is found in *IAS 36* ("Impairment of Assets").

Acknowledgments

Intermediate Accounting has benefited greatly from the input of focus group participants, manuscript reviewers, those who have sent comments by letter or e-mail, ancillary authors, and proofers. We greatly appreciate the constructive suggestions and innovative ideas of reviewers and the creativity and accuracy of the ancillary authors and checkers.

Prior Edition Reviewers

We greatly appreciate the over 400 reviewers who have assisted with the prior editions of Intermediate Accounting. These instructors have been invaluable in the development and continued improvement of our text.

Seventeenth Edition

Maggie Atkinson Stark State College Michael Bitter Stetson University Stephen Brown University of Maryland Sudheer Kumar Chella Hurix Timothy Coville St. John's University Bill Davenport CPA Charmaine Felder Brandman University Kristen Fuhremann Wisconsin School of Business Liz Grant Northern Illinois University Vicki Greshik University of Jamestown Michael Gurevitz Montgomery College Coby Harmon University of California-Santa Barbara James Hay Wilson College Michelle Hodgen-Smith Gun-Ho Joh San Diego State University Katie Landgraf University of Hawaii—West Oahu Jim Leisenring FASB Lisa Ludlum Western Illinois University Dan Lynch Wisconsin School of Business David Massaglia Bemidji State University

Monica McElhanev Bellevue University Cynthia Mille University of Kentucky Allison Moreno Texas Tech University Kingsley Olibe Kansas State University Pete Poznanski Cleveland State University Gregory Prescott University of South Alabama Ada Rodriguez Lehman College Mark Ross Western Kentucky University David Scott Purdue University Paula Thomas Middle Tennessee State University Bruce Wampler Louisiana State University Shreveport Jeff Wang San Diego State University Dave Weber University of Connecticut Donna Whitten

Purdue University Northwest Melanie Yonn

Allie Zimmerman Northern Illinois University

In addition, we thank the following colleagues who contributed to several of the unique features of this edition.

Codification Cases

Katie Adler Deloitte LLP, Chicago Jack Cathey University of North Carolina—Charlotte Erik Frederickson Madison, Wisconsin

Danielle Griffin *KPMG, Chicago*

Jason Hart Deloitte LLP, Milwaukee

Frank Heflin University of Georgia

Mike Katte SC Johnson, Racine, WI

Kelly Krieg Ernst & Young, Milwaukee

Jeremy Kunicki Walgreens

Courtney Meier Deloitte LLP, Milwaukee

Andrew Prewitt *KPMG, Chicago*

Jeff Seymour KPMG, Minneapolis

Matt Sullivan Northwestern Mutual

Matt Tutaj Deloitte LLP, Chicago

Jen Vaughn PricewaterhouseCoopers, Chicago

Erin Viel PricewaterhouseCoopers, Milwaukee

Ancillary Authors, Contributors, Proofers, and Accuracy Checkers

Ellen Bartely St. Joseph's University (NYC)

LuAnn Bean Florida Institute of Technology Jack Borke University of Wisconsin—Platteville Melodi Bunting Edgewood College

Bea Chiang The College of New Jersey

Susetta Emery York College of Pennsylvania

Jim Emig Villanova University

Larry Falcetto Emporia State University

Kim Hurt Central Community College

Derek Jackson St. Mary's University of Minnesota

Mark Kohlbeck Florida Atlantic University

Cynthia Lovick Austin Community College

Kirk Lynch Sandhills Community College

Anthony Masino East Tennessee University

Jill Misuraca University of Tampa

Barb Muller Arizona State University

Alison Parker Camosun College

Yvonne Phang Borough of Manhattan Community College

Tim Potsaid Madison, Wisconsin

Laura Prosser Blackhills State University Mark Riley Northern Illinois University Alice Sineath University of Maryland University College Lynn Stallworth Appalachian State University

Sheila Viel University of Wisconsin—Milwaukee Dick Wasson

Southwestern College Suzanne Wright

Pennsylvania State University Lori Zaher Bucks County Community College

Advisory Board

We gratefully acknowledge the following members of the Intermediate Accounting Advisory Board for their advice and assistance with this edition. Barbara Durham University of Central Florida

Pamela Graybeal University of Central Florida

Jeffery Hales Georgia Institute of Technology

Melissa Larson Brigham Young University—Provo

Ming Lu Santa Monica College

Linda Matuszewski Northern Illinois University

Kevin Rich Marquette University

Angela Spencer Oklahoma State University—Stillwater

Practicing Accountants and Business Executives

From the fields of corporate and public accounting, we owe thanks to the following practitioners for their technical advice and for consenting to interviews.

Sue Cosper FASB

Tracy Golden Deloitte LLP

John Gribble PricewaterhouseCoopers (retired)

Darien Griffin S.C. Johnson & Son

Michael Lehman Sun Microsystems, Inc.

Michele Lippert Evoke.com

Sue McGrath Vision Capital Management

David Miniken Sweeney Conrad

Robert Sack University of Virginia

Clare Schulte Deloitte LLP

Willie Sutton Mutual Community Savings Bank, Durham, NC

Lynn Turner former SEC Chief Accountant

Rachel Woods PricewaterhouseCoopers

Finally, we appreciate the exemplary support and professional commitment given us by the development, marketing, production, and editorial staffs of John Wiley & Sons, including the following: Michael McDonald, Emily Marcoux, Lindsey Myers, Elena Saccaro, and Wendy Lai. Thanks, too, to Denise Showers and the staff at Aptara[®], Inc. for their work on the text, and the staff at Lumina Datamatics for their work on the solutions manual.

We also appreciate the cooperation of the American Institute of Certified Public Accountants and the Financial Accounting Standards Board in permitting us to quote from their pronouncements. We also acknowledge permission from the American Institute of Certified Public Accountants, the Institute of Management Accountants, and the Institute of Internal Auditors to adapt and use material from the Uniform CPA Examinations, the CMA Examinations, and the CIA Examinations, respectively.

Suggestions and comments from users of this text will be appreciated. Please feel free to e-mail any one of us.

Donald E. KiesoJerry J. WeygandtTerry D. WarfieldSomonauk, IllinoisMadison, WisconsinMadison, Wisconsin

Table of Contents

1 Financial Accounting and Accounting Standards 1-1

Exciting Times 1-2 Financial Reporting Environment 1-3 Accounting and Capital Allocation 1-4 What Do the Numbers Mean? It's the Accounting 1-4 Objective of Financial Reporting 1-4 What Do the Numbers Mean? Don't Forget Stewardship 1-5 The Need to Develop Standards 1-6 Parties Involved in Standard-Setting 1-7 Securities and Exchange Commission (SEC) 1-7 American Institute of Certified Public Accountants (AICPA) 1-8 Financial Accounting Standards Board (FASB) 1-9 Generally Accepted Accounting Principles 1-12 What Do the Numbers Mean? You Have to Step Back 1-12 FASB Codification 1-13 Major Challenges in Financial Reporting 1-14 GAAP in a Political Environment 1-14

Evolving Issue Fair Value, Fair Consequences? 1-15 The Expectations Gap 1-16 Financial Reporting Issues 1-17 International Accounting Standards 1-18 What Do the Numbers Mean? Can You Do That? 1-19 Ethics in the Environment of Financial Accounting 1-19 Conclusion 1-19 FASB Codification and Exercises 1-28

IFRS Insights 1-28

2 Conceptual Framework for Financial Reporting 2-1

What Is It? 2-1

Conceptual Framework 2-3

Need for a Conceptual Framework 2-3 What Do the Numbers Mean? What's Your Principle? 2-4

Development of a Conceptual Framework 2-4 Overview of the Conceptual Framework 2-5 Basic Objective 2-6

Fundamental Concepts 2-6

Qualitative Characteristics of Accounting Information **2-6** *What Do the Numbers Mean?* Living in a Material World **2-9** What Do the Numbers Mean? Show Me the Earnings! 2-10 Basic Elements 2-13 Assumptions 2-14 Economic Entity Assumption 2-14 What Do the Numbers Mean? Whose Company Is It? 2-15 Going Concern Assumption 2-15 Monetary Unit Assumption 2-15 Periodicity Assumption 2-16 Measurement, Recognition, and Disclosure Concepts 2-16 Basic Principles of Accounting 2-16 Cost Constraint 2-21 Summary of the Structure 2-22 What Do the Numbers Mean? Don't Count These Please 2-23

FASB Codification and Exercises 2-37 IFRS Insights 2-38

3 The Accounting Information System 3-1

Needed: A Reliable Information System 3-2 Accounting Information System 3-3 What Do the Numbers Mean? Hey, It's Complicated 3-4 Basic Terminology 3-4 Debits and Credits 3-5 The Accounting Equation 3-5 Financial Statements and Ownership Structure 3-7 The Accounting Cycle 3-8 **Record and Summarize Basic Transactions 3-9** Journalizing 3-10 Posting 3-10 What Do the Numbers Mean? Working on the Chain Gang 3-12 Chart of Accounts 3-12 The Recording Process Illustrated 3-13 Trial Balance 3-18 Adjusting Entries 3-19 Types of Adjusting Entries 3-20 Adjusting Entries for Deferrals 3-20 What Do the Numbers Mean? Am I Covered? 3-22 Adjusting Entries for Accruals 3-24

Adjusted Trial Balance 3-30

Preparing Financial Statements 3-30

Closing **3-31** Post-Closing Trial Balance **3-34**

Reversing Entries—An Optional Step 3-34 The Accounting Cycle Summarized 3-35 Financial Statements for a Merchandising Company 3-35 Income Statement 3-35 Retained Earnings Statement 3-36 Balance Sheet 3-36 What Do the Numbers Mean? Statements, Please 3-37 Closing Entries 3-38 Appendix 3A: Cash-Basis Accounting versus Accrual-Basis Accounting 3-38 Conversion from Cash Basis to Accrual Basis 3-40 Service Revenue Computation 3-41 Operating Expense Computation 3-41 Theoretical Weaknesses of the Cash Basis 3-43 Appendix 3B: Using Reversing Entries 3-43 Illustration of Reversing Entries—Accruals 3-43 Illustration of Reversing Entries—Deferrals 3-44 Summary of Reversing Entries 3-45 **Appendix 3C: Using a Worksheet:** The Accounting Cycle Revisited 3-46 Worksheet Columns 3-46 Trial Balance Columns 3-46 Adjustments Columns 3-46 Adjustments Entered on the Worksheet 3-48 Adjusted Trial Balance 3-48 Income Statement and Balance Sheet Columns 3-49 Preparing Financial Statements from a Worksheet 3-49 Analytics in Action 3-73 FASB Codification and Exercises 3-73 **IFRS Insights 3-73**

4 Income Statement and Related Information 4-1

Financial Statements Are Changing 4-2 Income Statement 4-3

Usefulness of the Income Statement **4-3** Limitations of the Income Statement **4-4** Quality of Earnings **4-4** *What Do the Numbers Mean?* Some Things Never Change **4-5**

Content and Format of the Income Statement 4-6

Elements of the Income Statement **4-6** Intermediate Components of the Income Statement **4-7** *What Do the Numbers Mean?* Top Line or Bottom Line? **4-9** Condensed Income Statements **4-9**

Single-Step Income Statements 4-10

Reporting Various Income Items 4-11

Unusual and Infrequent Gains and Losses **4-12** Discontinued Operations **4-12** Noncontrolling Interest in Income **4-15** Earnings per Share **4-16** What Do the Numbers Mean? Four: The Loneliest Number 4-17 Summary of Various Income Items 4-18 Accounting Changes and Errors 4-18 Changes in Accounting Principle 4-19 Changes in Accounting Estimates 4-19 Corrections of Errors 4-20 Summary 4-20 Related Stockholders' Equity Statements 4-21 Retained Earnings Statement 4-21 Comprehensive Income 4-22 Statement of Stockholders' Equity 4-23 Balance Sheet Presentation 4-24 Evolving Issue Income Reporting 4-24 FASB Codification and Exercises 4-42 **IFRS Insights 4-43**

5 Balance Sheet and Statement of Cash Flows 5-1

Hey, It Doesn't Balance! 5-1 Balance Sheet 5-3

Usefulness of the Balance Sheet 5-3 Limitations of the Balance Sheet 5-4 What Do the Numbers Mean? Grounded 5-4 Classification in the Balance Sheet 5-5 What Do the Numbers Mean? "Show Me the Assets!" 5-11 What Do the Numbers Mean? Warning Signals 5-14 Preparation of the Balance Sheet 5-15 Account Form 5-15 Report Form 5-15 Statement of Cash Flows 5-16 What Do the Numbers Mean? Watch That Cash Flow 5-17 Purpose of the Statement of Cash Flows 5-17 Content of the Statement of Cash Flows 5-18 Preparation of the Statement of Cash Flows 5-19 Usefulness of the Statement of Cash Flows 5-21 What Do the Numbers Mean? "There Ought to Be a Law" 5-24 Additional Information 5-24 Notes to the Financial Statements 5-25 What Do the Numbers Mean? What About Your Commitments? 5-26 Techniques of Disclosure 5-28 Evolving Issue Balance Sheet Reporting: Gross or Net? 5-30 Appendix 5A: Ratio Analysis—A Reference 5-30 Using Ratios to Analyze Performance 5-30 Analytics in Action 5-57 FASB Codification and Exercises 5-58 IFRS Insights 5-58

6 Accounting and the Time Value of Money 6-1

How Do I Measure That? 6-1 Basic Time Value Concepts 6-3

Applications of Time Value Concepts **6-3** The Nature of Interest **6-4** Simple Interest **6-4** Compound Interest **6-5** *What Do the Numbers Mean?* A Pretty Good Start **6-6** Fundamental Variables **6-8**

Single-Sum Problems 6-8

Future Value of a Single Sum 6-9 Present Value of a Single Sum 6-10 Solving for Other Unknowns in Single-Sum Problems 6-12 Annuities (Future Value) 6-13

Future Value of an Ordinary Annuity 6-14
Future Value of an Annuity Due 6-16
What Do the Numbers Mean? Don't Wait to Make That Contribution! 6-17
Examples of Future Value of Annuity Problems 6-18

Annuities (Present Value) 6-20

Present Value of an Ordinary Annuity 6-20 *What Do the Numbers Mean?* Up in Smoke 6-21 Present Value of an Annuity Due 6-21 Examples of Present Value of Annuity Problems 6-23 Other Time Value of Money Issues 6-24 Deferred Annuities 6-24 Valuation of Long-Term Bonds 6-26 Effective-Interest Method of Amortization of Bond Discount or Premium 6-27 Present Value Measurement 6-28 *What Do the Numbers Mean?* How Low Can They Go? 6-30 Analytics in Action 6-45

FASB Codification and Exercises 6-45

7 Cash and Receivables 7-1

Is Your Cash Trapped? 7-1 Cash 7-3

Reporting Cash **7-4** Summary of Cash-Related Items **7-5** *Evolving Issue* What Counts for Cash? **7-6**

Receivables 7-7

Recognition of Accounts Receivable **7-8** Measurement of the Transaction Price **7-8** Variable Consideration **7-9**

Valuation of Accounts Receivable 7-11

Direct Write-Off Method for Uncollectible Accounts **7-12** Allowance Method for Uncollectible Accounts **7-12** *What Do the Numbers Mean?* Please Release Me? **7-16 Notes Receivable 7-17**

Recognition of Notes Receivable 7-17 Valuation of Notes Receivable 7-21 Other Issues 7-21 Fair Value Option 7-22 Disposition of Accounts and Notes Receivable 7-22 What Do the Numbers Mean? Securitizations— Good or Bad? 7-27 Presentation and Analysis 7-27 What Do the Numbers Mean? I'm Still Waiting 7-30 Appendix 7A: Cash Controls 7-30 Using Bank Accounts 7-31 The Imprest Petty Cash System 7-31 Physical Protection of Cash Balances 7-32 **Reconciliation of Bank Balances** 7-33 Appendix 7B: Collectibility Assessment Based on **Expected Cash Flows** 7-35 Measurement of Collectibility 7-36 Example 7-36 Recording Bad Debts 7-37 Analytics in Action 7-62 FASB Codification and Exercises 7-62 **IFRS Insights 7-63**

8 Valuation of Inventories: A Cost-Basis Approach 8-1

To Switch or Not to Switch 8-2 **Inventory Issues 8-3** Classification 8-3 Inventory Cost Flow 8-4 Inventory Control 8-6 What Do the Numbers Mean? Staying Lean 8-7 Determining Cost of Goods Sold 8-7 Goods and Costs Included in Inventory 8-7 Goods Included in Inventory 8-7 What Do the Numbers Mean? No Parking! 8-10 Costs Included in Inventory 8-10 What Do the Numbers Mean? You May Need a Map 8-12 Which Cost Flow Assumption to Adopt? 8-12 Specific Identification 8-13 Average-Cost 8-13 First-In, First-Out (FIFO) 8-14 Last-In, First-Out (LIFO) 8-15 Special Issues Related to LIFO 8-16 LIFO Reserve 8-16 What Do the Numbers Mean? Comparing Apples to Apples 8-17 LIFO Liquidation 8-18 Dollar-Value LIFO 8-19 What Do the Numbers Mean? Quite a Difference 8-23 Comparison of LIFO Approaches 8-24 Major Advantages of LIFO 8-24 Major Disadvantages of LIFO 8-25

Basis for Selection of Inventory Method 8-26 Evolving Issue Repeal LIFO! 8-28 Effect of Inventory Errors 8-29 Ending Inventory Misstated 8-29 Purchases and Inventory Misstated 8-30 FASB Codification and Exercises 8-56

9 Inventories: Additional Valuation Issues 9-1

Not What It Seems to Be 9-2

Lower-of-Cost-or-Net Realizable Value 9-3 Definition of Net Realizable Value 9-3

Illustration of LCNRV 9-4 Methods of Applying LCNRV 9-4 Recording NRV Instead of Cost 9-5 Use of an Allowance 9-6 Use of an Allowance—Multiple Periods 9-6 What Do the Numbers Mean? I'll Trade You 9-7 Lower-of-Cost-or-Market 9-7 How Lower-of-Cost-or-Market Works 9-9 Methods of Applying Lower-of-Cost-or-Market 9-10 Evaluation of the LCNRV and Lower-of-Cost-or-Market Rules 9-10 What Do the Numbers Mean? "Put It in Reverse" 9-11 **Other Valuation Approaches** 9-11 Valuation at Net Realizable Value 9-11 Valuation Using Relative Sales Value 9-12 Purchase Commitments—A Special Problem 9-13 The Gross Profit Method of Estimating Inventory 9-15 Computation of Gross Profit Percentage 9-16 Evaluation of Gross Profit Method 9-17 What Do the Numbers Mean? The Squeeze 9-18 **Retail Inventory Method 9-18** Retail-Method Concepts 9-19 Retail Inventory Method with Markups and Markdowns—Conventional Method 9-20 Special Items Relating to Retail Method 9-22 Evaluation of Retail Inventory Method 9-23 What Do the Numbers Mean? Mark Me 9-24 Presentation and Analysis 9-24 Presentation of Inventories 9-24 Analysis of Inventories 9-25 Appendix 9A: LIFO Retail Methods 9-26 Stable Prices—LIFO Retail Method 9-26 Fluctuating Prices—Dollar-Value LIFO Retail Method 9-27 Subsequent Adjustments Under Dollar-Value LIFO Retail 9-29 Changing from Conventional Retail to LIFO 9-29 Analytics in Action 9-53 FASB Codification and Exercises 9-53 **IFRS Insights 9-54**

10 Acquisition and Disposition of Property, Plant, and Equipment 10-1

Watch Your Spending 10-2

Property, Plant, and Equipment 10-3 Acquisition of Property, Plant, and Equipment 10-4 Cost of Land 10-4 Cost of Buildings 10-5 Cost of Equipment 10-5 What Do the Numbers Mean? Robbing Peter to Pay Paul 10-5 Self-Constructed Assets 10-6 Interest Costs During Construction 10-6 Qualifying Assets 10-7 Capitalization Period 10-8 Amount to Capitalize 10-8 Comprehensive Example of interest Capitalization **10-9** What Do the Numbers Mean? What's in Your Interest? 10-11 Special Interests Related to Interest Capitalization 10-11 Observations 10-12 Valuation of Property, Plant, and Equipment 10-12 Cash Discounts 10-12 Deferred-Payment Contracts 10-13 Lump-Sum Purchases 10-14 Issuance of Stock 10-14 Exchanges of Nonmonetary Assets 10-15 Other Asset Valuation Methods 10-19 **Costs Subsequent to Acquisition 10-20** What Do the Numbers Mean? Disconnected 10-20 Additions 10-21 Improvements and Replacements 10-21 Rearrangement and Reinstallation 10-22 Repairs 10-23 Summary of Costs Subsequent to Acquisition 10-23 Disposition of Property, Plant, and Equipment 10-24 Sale of Plant Assets 10-24 Involuntary Conversion 10-24 Miscellaneous Problems 10-25 Appendix 10A: Accounting for Contributions 10-25 **Conditional Contribution 10-26 Unconditional Contribution 10-27** Exchange Transactions 10-27 FASB Codification and Exercises 10-52

11 Depreciation, Impairments, and Depletion 11-1

Here Come the Write-Offs 11-2

Depreciation—A Method of Cost Allocation 11-3 Factors Involved in the Depreciation Process **11-4** *What Do the Numbers Mean?* Alphabet Dupe **11-5** Methods of Depreciation **11-6**

Special Depreciation Methods and Other Issues 11-9 Special Depreciation Methods 11-9 What Do the Numbers Mean? Decelerating Depreciation 11-11 Other Depreciation Issues 11-11 What Do the Numbers Mean? Depreciation Choices 11-14 **Impairments 11-14** Recognizing Impairments 11-14 Measuring Impairments 11-15 Restoration of Impairment Loss 11-16 Impairment of Assets to Be Disposed Of 11-16 **Depletion 11-17** Establishing a Depletion Base 11-17 Write-Off of Resource Cost 11-18 Estimating Recoverable Reserves 11-19 What Do the Numbers Mean? Reserve Surprise 11-20 Liquidating Dividends 11-20 Continuing Controversy 11-20 Evolving Issue Full-Cost or Successful-Efforts? 11-21 Presentation and Analysis 11-22 Presentation of Property, Plant, Equipment, and Natural Resources 11-22 Analysis of Property, Plant, and Equipment 11-23 Appendix 11A: Income Tax Depreciation 11-25 Modified Accelerated Cost Recovery System 11-25 Tax Lives (Recovery Periods) 11-25 Tax Depreciation Methods 11-26 Example of MACRS 11-26 **Optional Straight-Line Method 11-27** Tax versus Book Depreciation 11-27 What Do the Numbers Mean? In the Bonus (Boomerang?) 11-28 Analytics in Action 11-49 FASB Codification and Exercises 11-49 IFRS Insights 11-50

12 Intangible Assets 12-1

Is This Sustainable? 12-1 Intangible Asset Issues 12-3 Characteristics 12-3 Valuation 12-4 Amortization of Intangibles 12-4 *What Do the Numbers Mean?* Are All Brands the Same? 12-6 Types of Intangible Assets 12-6 Marketing-Related Intangible Assets 12-6 *What Do the Numbers Mean?* Keep Your Hands Off My Intangible! 12-7 Customer-Related Intangible Assets 12-7 Artistic-Related Intangible Assets 12-8 Contract-Related Intangible Assets 12-8 Technology-Related Intangible Assets 12-9 *What Do the Numbers Mean?* Patent Battles 12-10

What Do the Numbers Mean? The Value of a Secret Formula **12-11** Goodwill **12-11** Impairment and Presentation of Intangible Assets 12-14 Impairment of Limited-Life Intangibles 12-14 Impairment of Indefinite-Life Intangibles Other Than Goodwill 12-15 Impairment of Goodwill 12-16 Impairment Summary 12-17 What Do the Numbers Mean? Impairment Ups and Downs 12-17 Presentation of Intangible Assets 12-18 **Research and Development Costs** 12-19 Identifying R&D Activities 12-19 Accounting for R&D Activities 12-20 Costs Similar to R&D Costs 12-21 What Do the Numbers Mean? Branded 12-23 Presentation of Research and Development Costs 12-23 Evolving Issue Recognition of R&D and Internally Generated Intangibles 12-24 Analytics in Action 12-42 FASB Codification and Exercises 12-42

IFRS Insights 12-43

13 Current Liabilities and Contingencies 13-1

Now You See It, Now You Don't 13-2 **Current Liabilities 13-3** Accounts Payable 13-4 Notes Payable 13-4 Dividends Payable 13-6 Customer Advances and Deposits 13-6 Unearned Revenues 13-6 What Do the Numbers Mean? Microsoft's Liabilities—Good or Bad? 13-7 Sales Taxes Payable 13-8 Income Taxes Payable 13-8 Employee-Related Liabilities 13-9 What Do the Numbers Mean? How Do You Want That? 13-13 Current Maturities of Long-Term Debt 13-14 Short-Term Obligations Expected to Be Refinanced 13-15 What Do the Numbers Mean? Going, Going, Gone 13-15 Refinancing Illustration 13-15 What Do the Numbers Mean? What About That Short-Term Debt? 13-16 **Contingencies 13-17** Gain Contingencies 13-17 Loss Contingencies 13-18 What Do the Numbers Mean? Frequent Flyers 13-24 Evolving Issue Greenhouse Gases: Let's Be Standard-Setters 13-26

What Do the Numbers Mean? More Disclosure, Please 13-27

Presentation and Analysis 13-28

Presentation of Current Liabilities **13-28** Presentation of Contingencies **13-29** Analysis of Current Liabilities **13-30** *What Do the Numbers Mean?* I'll Pay You Later **13-32 Analytics in Action 13-53 FASB Codification and Exercises 13-53**

IFRS Insights 13-54

14 Long-Term Liabilities 14-1

Going Long 14-1 Bonds Payable 14-3 Issuing Bonds 14-3 Types of Bonds 14-4 What Do the Numbers Mean? All About Bonds 14-4 Valuation and Accounting for Bonds Payable 14-5 What Do the Numbers Mean? How's My Rating? 14-8 Effective-Interest Method 14-9 Extinguishment of Debt 14-13 Economic Substance 14-13 Illustration 14-13 What Do the Numbers Mean? Your Debt Is Killing My Equity 14-14 Long-Term Notes Payable 14-14 Notes Issued at Face Value 14-15 Notes Not Issued at Face Value 14-15 Special Notes Payable Situations 14-17 Mortgage Notes Payable 14-20 **Reporting and Analyzing Liabilities 14-20** Fair Value Option 14-20 What Do the Numbers Mean? Fair Value Fun House 14-21 Off-Balance-Sheet Financing 14-22 What Do the Numbers Mean? Obligated 14-23 Presentation and Analysis of Long-Term Debt 14-24 What Do the Numbers Mean? How About a 100-Year Bond? 14-26 Appendix 14A: Troubled-Debt Restructuring 14-26 Settlement of Debt 14-27 Transfer of Assets 14-27 Granting of Equity Interest 14-28 Modification of Terms 14-28 Example 1—No Gain for Debtor 14-29 Example 2—Gain for Debtor 14-31 **Concluding Remarks 14-33** FASB Codification and Exercises 14-51 **IFRS Insights 14-52**

15 Stockholders' Equity 15-1

It's a Global Market 15-1

Corporate Capital 15-3 Corporate Form 15-3 What Do the Numbers Mean? 1209 North Orange Street 15-3

Components of Stockholders' Equity 15-5 Issuance of Stock 15-6 What Do the Numbers Mean? The Case of the Disappearing Receivable 15-9 Preferred Stock 15-10 What Do the Numbers Mean? A Class (B) Act 15-12 **Reacquisition of Shares 15-12** Purchase of Treasury Stock 15-14 Sale of Treasury Stock 15-15 Retiring Treasury Stock 15-16 What Do the Numbers Mean? Buybacks-Good or Bad? 15-16 Dividend Policy 15-17 Financial Condition and Dividend Distributions 15-17 Types of Dividends 15-18 Stock Dividends and Stock Splits 15-21 What Do the Numbers Mean? Splitsville 15-23 Presentation and Analysis of Stockholders' Equity 15-25 Presentation 15-25 Analysis 15-27 **Appendix 15A: Dividend Preferences and Book Value** per Share 15-29 **Dividend Preferences 15-29** Book Value per Share 15-30 Analytics in Action 15-51 FASB Codification and Exercises 15-52

16 Dilutive Securities and Earnings per Share 16-1

IFRS Insights 15-52

Kicking the Habit 16-1 **Dilutive Securities 16-3** Debt and Equity 16-3 Accounting for Convertible Debt 16-3 Convertible Preferred Stock 16-5 What Do the Numbers Mean? How Low Can You Go? 16-6 Stock Warrants 16-6 Stock Warrants Issued with Other Securities 16-7 Rights to Subscribe to Additional Shares 16-9 Evolving Issue Is That All Debt? 16-9 Stock Compensation Plans 16-10 Measurement—Stock Compensation 16-11 What Do the Numbers Mean? What's the Debate About? 16-12 Recognition—Stock Compensation 16-13 Restricted Stock 16-14 Employee Stock-Purchase Plans 16-16 Disclosure of Compensation Plans 16-16 Basic Earnings per Share 16-18 Earnings per Share—Simple Capital Structure 16-19 Comprehensive Example 16-21 Diluted Earnings per Share 16-22

Diluted EPS—Convertible Securities 16-23 Diluted EPS—Options and Warrants 16-25 Contingent Issue Agreement 16-26 Antidilution Revisited 16-26 EPS Presentation and Disclosure 16-27 Summary of EPS Computation 16-29 What Do the Numbers Mean? Pro Forma EPS Confusion 16-30 **Appendix 16A: Accounting for Stock-Appreciation** Rights 16-30 SARs—Share-Based Equity Awards 16-31 SARs—Share-Based Liability Awards 16-31 Stock-Appreciation Rights Example 16-32 **Appendix 16B: Comprehensive Earnings per Share** Example 16-33 **Diluted Earnings per Share 16-34** FASB Codification and Exercises 16-57 IFRS Insights 16-58

17 Investments 17-1

Winners and Losers 17-1 Investments in Debt Securities 17-2 Debt Investment Classifications 17-3 Held-to-Maturity Securities (Amortized Cost) 17-4 Available-for-Sale Securities (Fair Value Through Other Comprehensive Income) 17-6 Trading Securities (Fair Value Through Net Income) 17-10 What Do the Numbers Mean? To Have and to Hold 17-11 **Investments in Equity Securities 17-11** Holdings of Less Than 20% 17-12 Holdings Between 20% and 50% (Equity Method) 17-14 Holdings of More Than 50% (Consolidation) 17-16 What Do the Numbers Mean? Who's in Control Here? 17-16 **Other Financial Reporting Issues 17-17** Fair Value Option 17-17 Evolving Issue Fair Value Controversy 17-18 Impairment of Value 17-18 Reclassification Adjustments 17-21 Transfers Related to Debt Securities 17-24 Summary of Reporting Treatment of Securities 17-25 What Do The Numbers Mean? So You Think It Is Easy? 17-26 **Appendix 17A: Accounting for Derivative** Instruments 17-26 **Defining Derivatives 17-27**

Who Uses Derivatives, and Why? 17-27
Producers and Consumers 17-27
Speculators and Arbitrageurs 17-28
Basic Principles in Accounting for Derivatives 17-29
Example of Derivative Financial Instrument— Speculation 17-29

Differences Between Traditional and Derivative Financial Instruments 17-31 **Derivatives Used for Hedging 17-32** What Do the Numbers Mean? Risky Business 17-33 Fair Value Hedge 17-33 Cash Flow Hedge 17-35 **Other Reporting Issues 17-37** Embedded Derivatives 17-37 Qualifying Hedge Criteria 17-38 Summary of Derivatives Accounting 17-39 Comprehensive Hedge Accounting Example 17-40 Fair Value Hedge 17-40 Financial Statement Presentation of an Interest Rate Swap 17-42 Controversy and Concluding Remarks 17-43 Appendix 17B: Fair Value Disclosures 17-43 **Disclosure of Fair Value Information: Financial** Instruments 17-44 **Disclosure of Fair Values: Impaired Assets or** Liabilities 17-46 **Conclusion 17-47** FASB Codification and Exercises 17-70 IFRS Insights 17-71

18 Revenue Recognition 18-1

It's Back 18-1 Fundamentals of Revenue Recognition 18-3 Background 18-3 New Revenue Recognition Standard 18-4 Overview of the Five-Step Process: Boeing Example 18-4 Extended Example of the Five-Step Process: BEAN 18-5 The Five-Step Process Revisited 18-9 Identifying the Contract with Customers—Step 1 18-9 Identifying Separate Performance Obligations-Step 2 18-10 Determining the Transaction Price—Step 3 18-11 Allocating the Transaction Price to Separate Performance Obligations—Step 4 18-15 Recognizing Revenue When (or as) Each Performance Obligation Is Satisfied—Step 5 18-17 Summary 18-18 Accounting for Revenue Recognition Issues 18-19 Sales Returns and Allowances 18-19 Repurchase Agreements 18-22 Bill-and-Hold Arrangements 18-24 Principal-Agent Relationships 18-24 Consignments 18-25 What Do the Numbers Mean? Grossed Out 18-27 Warranties 18-27 Nonrefundable Upfront Fees 18-29 Summary 18-29

Presentation and Disclosure 18-30 Presentation 18-30 Disclosure 18-34 Evolving Issue Revenue: "It's Like An Octopus" 18-35 Appendix 18A: Long-Term Construction Contracts 18-36 Revenue Recognition over Time 18-36 Percentage-of-Completion Method 18-37 Completed-Contract Method 18-42 Long-Term Contract Losses 18-43 Appendix 18B: Revenue Recognition for Franchises 18-46 Franchise Accounting 18-47 Recognition of Franchise Rights Revenue over Time 18-49 FASB Codification and Exercises 18-76

19 Accounting for Income Taxes 19-1

Taxes Are A-Changing 19-1

Fundamentals of Accounting for Income Taxes 19-3 Future Taxable Amounts and Deferred Taxes 19-4 *What Do the Numbers Mean?* "Real Liabilities" 19-8 Future Deductible Amounts and Deferred Taxes 19-8 *What Do the Numbers Mean?* "Real Assets" 19-11 Deferred Tax Asset—Valuation Allowance 19-11 Additional Considerations 19-12 Income Statement Presentation 19-12 Specific Differences 19-13

Tax Rate Considerations **19-16** What Do the Numbers Mean? Global Tax Rates **19-17** What Do the Numbers Mean? Lower Tax Rate—Good or Bad? **19-18**

Accounting for Net Operating Losses 19-18

Loss Carryforward **19-19** Loss Carryforward Example **19-19** *What Do the Numbers Mean?* NOLs: Good News or Bad? **19-23**

Financial Statement Presentation 19-23

Balance Sheet **19-23** Note Disclosure **19-24** *What Do the Numbers Mean?* Imagination at Work **19-25** Income Statement **19-26** *Evolving Issue* Uncertain Tax Positions **19-28** The Asset-Liability Method **19-28**

Appendix 19A: Comprehensive Example of Interperiod Tax Allocation 19-30

First Year-2019 19-30

Taxable Income and Income Taxes Payable—2019 **19-31** Computing Deferred Income Taxes—End of 2019 **19-31** Deferred Tax Expense (Benefit) and the Journal Entry to Record Income Taxes—2019 **19-32** Financial Statement Presentation—2019 **19-33 Second Year—2020 19-34** Taxable Income and Income Taxes Payable—2020 **19-34** Computing Deferred Income Taxes—End of 2020 **19-35** Deferred Tax Expense (Benefit) and the Journal Entry to Record Income Taxes—2020 **19-35** Financial Statement Presentation—2020 **19-36** Appendix 19B: Accounting for Net Operating Loss Carrybacks 19-36 Loss Carryback 19-37 Loss Carryback Example **19-37** Loss Carryback with Carryforward **19-38** FASB Codification and Exercises **19-59** IFRS Insights **19-60**

20 Accounting for Pensions and Postretirement Benefits 20-1

Where Have All the Pensions Gone? 20-2 Fundamentals of Pension Plan Accounting 20-3 Defined Contribution Plan 20-4 Defined Benefit Plan 20-5 What Do the Numbers Mean? Which Plan Is Right for You? 20-6 The Role of Actuaries in Pension Accounting 20-6 Measures of the Liability 20-7 What Do the Numbers Mean? Roller Coaster 20-8 Components of Pension Expense 20-9 Using a Pension Worksheet 20-11 2020 Entries and Worksheet 20-12 Funded Status 20-13 Prior Service Cost (PSC) 20-13 Amortization 20-14 2021 Entries and Worksheet 20-15 Gains and Losses 20-17 Smoothing Unexpected Gains and Losses on Plan Assets 20-17 What Do the Numbers Mean? Pension Costs Ups and Downs 20-18 Smoothing Unexpected Gains and Losses on the Pension Liability 20-18 Corridor Amortization 20-18 Evolving Issue Bye Bye Corridor 20-21 2022 Entries and Worksheet 20-21 2023 Entries and Worksheet—A Comprehensive Example **20-23 Reporting Pension Plans in Financial Statements 20-25** Assets and Liabilities 20-25 Net Income 20-26 Comprehensive Income 20-27 Within the Notes to the Financial Statements 20-28 Special Issues 20-31 What Do the Numbers Mean? Who Guarantees the Guarantor? 20-32 Concluding Observations 20-34

Appendix 20A: Accounting for Postretirement Benefits 20-34 Accounting Guidance 20-34 **Differences Between Pension Benefits and Healthcare Benefits 20-35** What Do the Numbers Mean? OPEBs-How Big Are They? 20-36 Postretirement Benefits Accounting Provisions 20-36 Obligations Under Postretirement Benefits 20-36 Postretirement Expense 20-37 **Illustrative Accounting Entries 20-38** 2020 Entries and Worksheet 20-38 Recognition of Gains and Losses 20-39 2021 Entries and Worksheet 20-40 Amortization of Net Gain or Loss in 2022 20-41 Disclosures in Notes to the Financial Statements 20-41 Actuarial Assumptions and Conceptual Issues 20-43 What Do the Numbers Mean? Want Some Bad News? 20-43 FASB Codification and Exercises 20-67 **IFRS Insights 20-68**

21 Accounting for Leases 21-1

Times Are A-Changing 21-1 The Leasing Environment 21-3

A Look at the Lessee **21-3** Advantages of Leasing—Lessees **21-4** A Look at the Lessor **21-4** Advantages of Leasing—Lessors **21-5** *What Do the Numbers Mean?* Residual Value Regret **21-6** Conceptual Nature of a Lease **21-6** Finance and Operating Leases (Lessee) **21-7** Lease Classification **21-7**

Accounting for Finance Leases 21-11

Lessee Accounting for Finance Leases: An Example **21-11** Lessor Accounting for Sales-Type Leases **21-14** *What Do the Numbers Mean?* Not So Fast **21-15** Sales-Type Lease Example **21-16**

Accounting for Operating Leases 21-18

Lessee Accounting for Operating Leases **21-18** Lessor Accounting for Operating Leases **21-21**

Special Lease Accounting Problems 21-22

Residual Values **21-23** Other Lease Adjustments **21-27** Bargain Purchase Options **21-29** Short-Term Leases **21-30** Presentation, Disclosure, and Analysis **21-30** *Evolving Issue* Bring It On! **21-34**

Appendix 21A: Sale-Leasebacks 21-35 Accounting Issues in Sale-Leaseback Transactions 21-35 Sale Transaction 21-36

Financing Transaction (Failed Sale) **21-36** Sale-Leaseback Example **21-37** Appendix 21B: Direct Financing Lease (Lessor) 21-39 Direct Finance Lease Accounting 21-39 Direct Financing Lease Example 21-40 Appendix 21C: Comprehensive Examples 21-44 Lease Terms: Scenario 1 21-44 Lease Classification 21-44 Accounting for Finance Lease 21-45 Lease Terms: Scenario 2 21-46 Lease Classification 21-47 Lessee Accounting—Operating Lease 21-47 Lessor Accounting—Operating Lease 21-50 FASB Codification and Exercises 21-79 IFRS Insights 21-80

22 Accounting Changes and Error Analysis 22-1

In the Dark 22-2 Accounting Changes 22-3 Background 22-3 Changes in Accounting Principle 22-4 What Do the Numbers Mean? Quite a Change 22-5 What Do the Numbers Mean? Change Management 22-7 Impracticability 22-14 Other Accounting Changes 22-15 Changes in Accounting Estimates 22-16 What Do the Numbers Mean? Why Now? 22-18 Changes in Reporting Entity 22-18 Accounting Errors 22-19 What Do the Numbers Mean? Can I Get My Money Back? 22-20 Example of Error Correction 22-20 Summary of Accounting Changes and Correction of Errors 22-22 What Do the Numbers Mean? What's Your Motivation? 22-24 Error Analysis 22-24 Balance Sheet Errors 22-25 Income Statement Errors 22-25 Balance Sheet and Income Statement Errors 22-25 Comprehensive Example: Numerous Errors 22-28 What Do the Numbers Mean? Guard the Financial Statements! 22-30 Preparation of Financial Statements with Error Corrections 22-31 Appendix 22A: Changing from or to the Equity Method 22-33 Change from the Equity Method 22-33 Dividends in Excess of Earnings 22-33 Change to the Equity Method 22-34 FASB Codification and Exercises 22-60 IFRS Insights 22-61

23 Statement of Cash Flows 23-1

Show Me the Money! 23-1 Statement of Cash Flows 23-3

Usefulness of the Statement of Cash Flows 23-3 Classification of Cash Flows 23-4 What Do the Numbers Mean? How's My Cash Flow? 23-5 Format of the Statement of Cash Flows 23-6 Preparing the Statement of Cash Flows 23-6 Illustrations—Tax Consultants Inc. 23-7 What Do the Numbers Mean? Earnings and Cash Flow Management? 23-9 Sources of Information for the Statement of Cash Flows 23-17 Net Cash Flow from Operating Activities—Direct Method 23-17 Evolving Issue Direct versus Indirect 23-22 **Special Problems in Statement Preparation 23-24** Adjustments to Net Income 23-24 Accounts Receivable (Net) 23-27 What Do the Numbers Mean? Not What It Seems 23-29 Other Working Capital Changes 23-29 Net Losses 23-30 Significant Noncash Transactions 23-31 What Do the Numbers Mean? Better Than ROA? 23-32 Use of a Worksheet 23-32 Preparation of the Worksheet 23-34 Analysis of Transactions 23-37 Preparation of Final Statement 23-40 FASB Codification and Exercises 23-69

IFRS Insights 23-70

24 Full Disclosure in Financial Reporting 24-1

High-Quality Financial Reporting—Always in Fashion 24-2 Full Disclosure Principle 24-3 Increase in Reporting Requirements 24-4 Differential Disclosure 24-5 *Evolving Issue* Disclosure—Quantity and Quality 24-6 Notes to the Financial Statements 24-6 *What Do the Numbers Mean?* Footnote Secrets 24-8

Disclosure Issues 24-8 Related Parties 24-8

Post-Balance-Sheet Events (Subsequent Events) 24-9 Reporting for Diversified (Conglomerate) Companies 24-11 Interim Reports 24-15 Evolving Issue It's Faster but Is It Better? 24-20 Auditor's and Management's Reports 24-21 Auditor's Report 24-21 What Do the Numbers Mean? Heart of the Matter 24-24 Management's Reports 24-24 **Current Reporting Issues 24-26** Fraudulent Financial Reporting 24-26 Internet Financial Reporting 24-29 Reporting on Financial Forecasts and Projections 24-30 What Do the Numbers Mean? Global Forecasts 24-31 Criteria for Making Accounting and Reporting Choices **24-31** Appendix 24A: Basic Financial Statement Analysis 24-32 Perspective on Financial Statement Analysis 24-32 Ratio Analysis 24-33 Limitations of Ratio Analysis 24-35 **Comparative Analysis 24-36** Percentage (Common-Size) Analysis 24-37 FASB Codification and Exercises 24-58 **IFRS Insights 24-59** APPENDIX A Private Company Accounting A-1 The Private Company Council (PCC) A-1 Background on the PCC A-1 Private Company Decision-Making Framework A-1 PCC Accomplishments A-2 **Private Company Alternatives for Intangible Assets** and Goodwill A-2 Accounting for Identifiable Intangible Assets A-2 Accounting for Goodwill A-4 Summary A-6 **APPENDIX B** Specimen Financial Statements: The Procter & Gamble Company B-1 **APPENDIX C** Specimen Financial Statements: The Coca-Cola Company C-1

- APPENDIX D Specimen Financial Statements: PepsiCo, Inc. D-1
- APPENDIX E Specimen Financial Statements: Marks and Spencer plc E-1

Index I-1

© andersphoto/Shutterstock

Financial Accounting and Accounting Standards

LEARNING OBJECTIVES

After studying this chapter, you should be able to:

- **1.** Describe the financial reporting environment.
- **2.** Identify the major policy-setting bodies and their role in the standard-setting process.
- **3.** Explain the meaning of generally accepted accounting principles (GAAP) and the role of the Codification for GAAP.
- **4.** Describe major challenges in the financial reporting environment.

PREVIEW OF CHAPTER 1 As the following opening story indicates, the U.S. system of financial reporting has long been the most robust and transparent in the world. However, to ensure that it continues to provide the most relevant and reliable financial information to users, a number of financial reporting issues must be resolved. These issues include such matters as evaluating global standards, increasing fair value reporting, and meeting multiple user needs. This chapter explains the environment of financial reporting and the many factors affecting it, as follows.

This chapter also includes numerous conceptual and global discussions that are integral to the topics presented here.

FINANCIAL ACCOUNTING AND ACCOUNTING STANDARDS

Financial Reporting Environment

- Accounting and capital allocation
- Objective of financial reporting
- Need to develop standards

Parties Involved in Standard-Setting

- Securities and Exchange Commission
- American Institute of CPAs
- Financial Accounting
 Standards Board

Generally Accepted Accounting Principles

FASB Codification

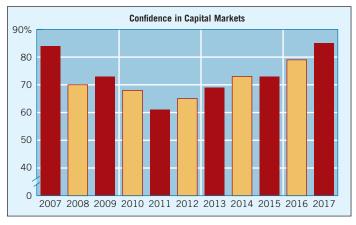
Major Challenges in Financial Reporting

- Political environment
- Expectations gap
- Financial reporting issues
- International accounting standards
- Ethics

Exciting Times

A recent report says it best: "Accounting information is central to the functioning of international capital markets and to managing small businesses, conducting effective government, understanding business processes, and...how economic decisions are made.Across the globe, a common characteristic of economies that flourish is the presence of reliable accounting information."

Many in the United States take pride in our system of financial reporting as being the most robust and transparent in the world. Yet even with continued improvement in financial reporting over the last 20 years, we have had many accounting scandals occurring at companies like **Enron**, **AIG**, **WorldCom**, and **Lehman**, as well as the financial crisis of 2008. However, as with many difficulties, there is often a silver lining. As one commentator noted, "Those



accounting scandals were a crisis we should be thankful for; we got through it and a law was passed (Sarbanes-Oxley Act), and it works." A key feature of this law is that company executives are required to attest to the accuracy of their companies' financial statements.

To better understand where we are, the Center for Audit Quality conducts a yearly survey that measures investor confidence in such categories as U.S. capital markets, audited financial information, and U.S publicly traded companies. As shown in the chart, the results indicate that the 2008 financial crisis took a bite out of investor confidence. However, investor confidence has rebounded dramatically and is at its highest level since the survey was initiated—perhaps because of Sarbanes-Oxley.

The question now is how can we continue to improve? Here are some possibilities on how we can enhance the existing system of financial reporting.

- Today, equity securities are broadly held, with approximately half of American households investing in stocks. This presents a challenge—investors have expressed concerns that one-size-fits-all financial reports do not meet the needs of the spectrum of investors who rely on those reports. While many individual investors are more interested in summarized, plain-English reports, market analysts and other investment professionals may desire information at a far more detailed level than is currently provided. Technology may help customize the information that the different types of investors desire.
- 2. Companies also express concerns with the complexity of the financial reporting system. Companies assert that when preparing financial reports, it is difficult to ensure compliance with the voluminous and complex requirements contained in U.S. GAAP and SEC reporting rules. This is a particularly heavy burden on smaller, non-public companies, which may have fewer resources to comply with the wide range of rules.
- 3. We also need to consider the broader array of information that investors need to make informed decisions. For example, the percentage of a company's market value that can be attributed to accounting book value has declined significantly from the days of a bricks-and-mortar economy. Thus, we may want to consider a more comprehensive business reporting model, including both financial and nonfinancial key performance indicators.
- 4. Finally, we must also consider **how to deliver all of this information in a more timely manner**. In a world where messages can be sent across the world in a blink of an eye, it is ironic that the analysis of financial information is still subject to many manual processes, resulting in delays, increased costs, and errors.

Thus, improving financial reporting involves more than simply trimming or reworking the existing accounting literature. In some cases, major change is already underway. For example:

• The FASB and IASB have recently issued less-complex, more-understandable standards in the important areas of revenue recognition, leasing, and financial instruments.